

TU Braunschweig in figures

© Sebastian Olschewski/TU Braunschweig

© Jonas Vogel/TU Braunschweig

Dear Reader,

you are holding in your hands the newest product from the TU Braunschweig regarding numbers, data and facts - our Leporello 2019. With this, we would like to provide you with information about the TU Braunschweig in a compact form.


The year 2019 was very eventful for the TU Braunschweig. By winning two clusters of excellence (SE²A and QuantumFrontiers), TU Braunschweig set out to develop a strategy for excellence and to compete for the "University of Excellence" title. Even though this status has not yet been achieved, we can be very proud of our "We move" concept, upon which we will continue to build.

- Six faculties and 130 institutes educate approximately 19,700 students in 79 courses of study in the fields of engineering, natural sciences and humanities.
- A double degree can be obtained in 17 courses of study.
- Almost 3,300 international students from over 110 countries study with us..
- Over 400 partner institutes and research facilities in more than 60 countries speak for themselves.

- In 2019, 3,330 graduates graduated from our university.
- Our total area in 2019 was just under 432,000 m².

The amount of third-party funding at the TU Braunschweig has been rising continuously for years and reached a new high of almost 117 million euros in 2019. With 31.7 million euros, the DFG has, besides the federal government, contributed a large share to

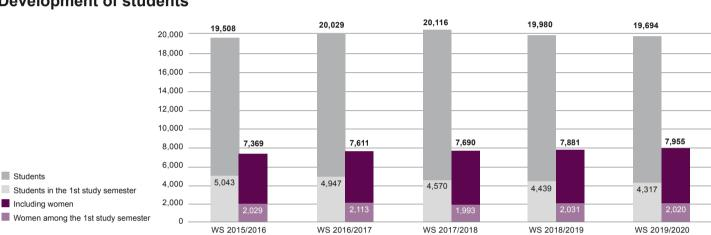
For further information, please refer to our facts and figures and https://www.tu-braunschweig.de/die-tu-braunschweig/unser-profil/ daten-fakten/tu-in-zahlen.



Vice President for Human Resources, Finance and University Construction at the Braunschweig University of Technology

Welcome statement from the Vice president

Development of students

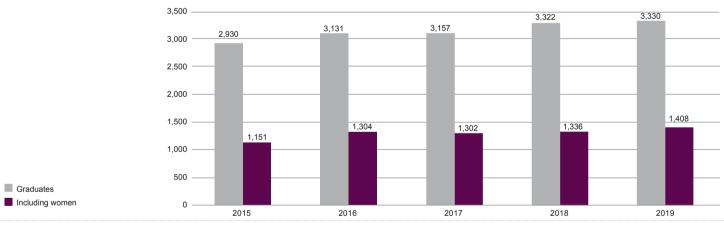


	WS 2015/2016	WS 2016/2017	WS 2017/2018	WS 2018/2019	WS 2019/2020
Students, total	19,508	20,029	20,116	19,980	19,694
Including women	7,369	7,611	7,690	7,881	7,955
Percent	37.8%	38.0%	38.2%	39.4%	40.4%
Students in the 1st study semester	5,043	4,947	4,570	4,439	4,317
Women among the 1st study semester	2,029	2,113	1,993	2,031	2,020
Percent	40.3%	42.7%	43.6%	45.8%	46.9%

The students are given as head numbers.

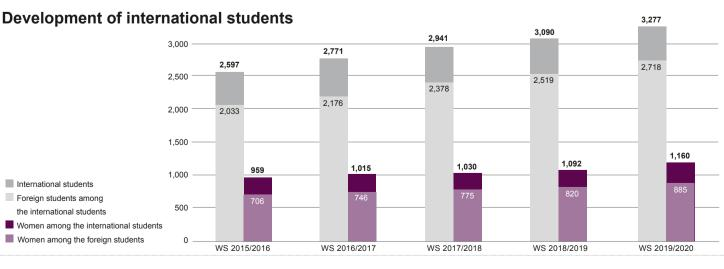
Development of students

Development of graduates





Development of graduates



	WS 2015/2016	WS 2016/2017	WS 2017/2018	WS 2018/2019	WS 2019/2020
International students	2,597	2,771	2,941	3,090	3,277
Women among the international students	959	1,015	1,030	1,092	1,160
Percent	36.9%	36.6%	35.0%	35.3%	35.4%
Foreign students	2,033	2,176	2,378	2,519	2,718
Women among the foreign students	706	746	775	820	885
Percent	34.7%	34.3%	32.6%	32.6%	32.6%

International students are students with foreign nationalities.

Foreign students are international students who have acquired their higher education entrance qualification abroad or at a preparatory college

Publisher: Technische Universität Braunschweig

Executive department university controlling Strategic and Academic Controlling Rita Westphal Spielmannstraße 20 D-38106 Braunschweig phone + 49 (0) 531 391-2180

rita.westphal@tu-braunschweig.de

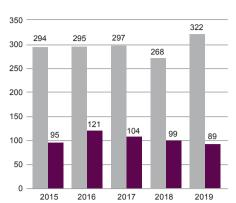
Executive department university controlling Strategic and Academic Controlling Anja Kübler Spielmannstraße 20 D-38106 Braunschweig phone + 49 (0) 531 391-4117 a.kuebler@tu-braunschweig.de


Doctorates

by women

Postdoctoral degrees by women


Doctorates





Examination year: WS + SuSe (e.g. examination year 2019: WS 2018/2019 + SuSe 2019)

Postdoctoral degrees 8 7 6 5 5 4 3 -<=3 -<=3 -<=3 -<=3 -<=1



Doctorates | Postdoctoral degrees

2017

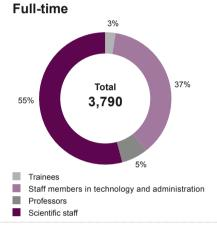
2018

2019

Staff

2015

2016



Full-time	Women	Percent	Men	Percent	Total
Trainees	32	32.7%	66	67.3%	98
Staff members in technology and administration	841	60.1%	559	39.9%	1,400
Professors	59	24.3%	184	75.7%	243
Scientific staff	636	31.0%	1,413	69.0%	2,049
Full-time, total	1,568	41.4%	2,222	58.6%	3,790

Total 2,629



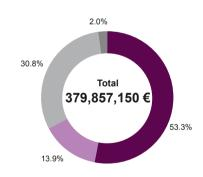
Part-time	Women	Percent	Men	Percent	Total
Adjunct lecturers (for remuneration)	183	45.1%	223	54.9%	406
Student assistants	770	36.1%	1,361	63.9%	2,131
Research assistants	59	64.1%	33	35.9%	92
Part-time, total	1,012	38.5%	1,617	61.5%	2,629
Staff, total	2,580	40.2%	3,839	59.8%	6,419

Source: University statistics 2019; LSN as of: 1st Dec 2019

Staff

Part-time

Finance volume in 2019

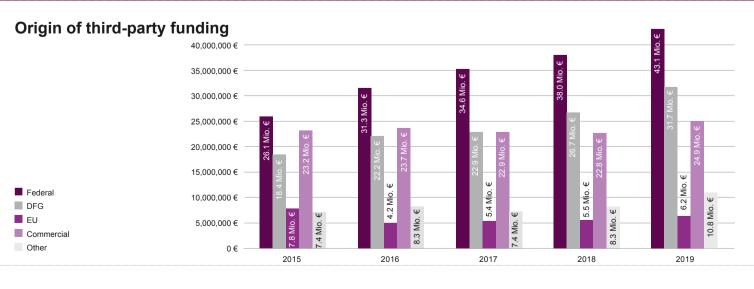




Development of income by origin of funds in 2015 to 2019

	2015	2016	2017	2018	2019
Continuous grant from the state of Lower Saxony	184,501,536 €	183,229,992 €	186,897,924 €	191,496,599 €	202,559,416 €
Special funds of the state	52,584,080 €	43,222,523 €	47,775,060 €	47,995,546 €	52,896,405 €
including funds from Hochschulpakt 2020	11,564,701 €	14,722,223 €	14,191,488 €	15,148,032 €	20,397,663 €
including government funding for educational quality	9,764,000 €	12,637,676 €	13,422,759 €	13,764,382 €	13,242,822 €
including other special funds	31,255,379 €	15,862,624 €	20,160,814 €	19,083,132 €	19,255,920 €
Third-party funding	83,214,346 €	90,032,952 €	93,467,811 €	101,570,913 €	116,833,142 €
including grant research	57,360,627 €	62,766,879 €	67,837,025 €	76,625,154 €	90,391,535 €
including contract research	23,220,382 €	23,736,569 €	22,921,031 €	22,833,016 €	24,366,055 €
including donations, scholarships and sponsoring	1,690,101 €	2,347,083 €	1,836,690 €	1,038,058 €	907,874 €
including continuing education	943,236 €	1,182,422 €	873,065 €	1,074,685 €	1,167,678 €
Other	4,931,949 €	5,721,090 €	6,698,357 €	8,480,594 €	7,586,188 €
including change in inventory of semi-finished products	-2,703,403 €	-2,102,613 €	-1,060,673 €	264,581 €	-379,077 €
Total	325,231,911 €	322,206,557 €	334,839,153 €	349,543,653 €	379,875,150 €
Share of third-party funding	25.6%	27.9%	27.9%	29.1%	30.8%

Finances



26.199.020 €				
26,199,020 €	31,464,997 €	34,612,477 €	38,078,186 €	43,136,127 €
18,461,550 €	22,294,391 €	22,973,284 €	26,795,856 €	31,690,334 €
7,836,278 €	4,221,523 €	5,489,755€	5,511,742 €	6,211,229 €
23,220,382 €	23,736,569 €	22,921,031 €	22,833,016 €	24,965,694 €
7,497,115 €	8,315,473 €	7,471,264 €	8,352,113 €	10,829,759 €
83,214,346 €	90,032,952 €	93,467,811 €	101,570,913 €	116,833,142 €
	7,836,278 € 23,220,382 € 7,497,115 €	7,836,278 € 4,221,523 € 23,220,382 € 23,736,569 € 7,497,115 € 8,315,473 €	7,836,278 € 4,221,523 € 5,489,755 € 23,220,382 € 23,736,569 € 22,921,031 € 7,497,115 € 8,315,473 € 7,471,264 €	7,836,278 € 4,221,523 € 5,489,755 € 5,511,742 € 23,220,382 € 23,736,569 € 22,921,031 € 22,833,016 € 7,497,115 € 8,315,473 € 7,471,264 € 8,352,113 €